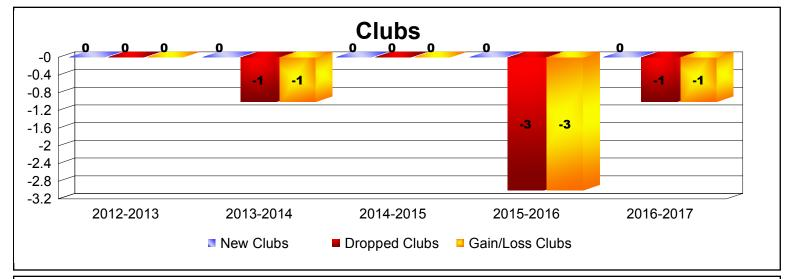
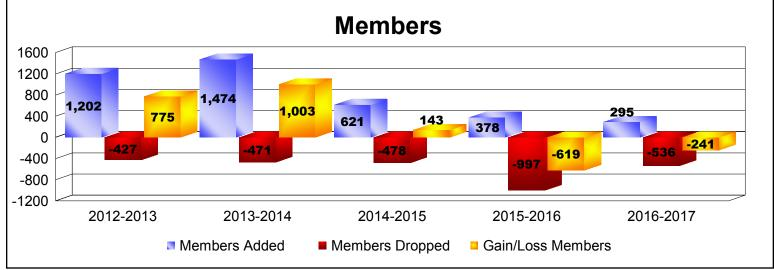
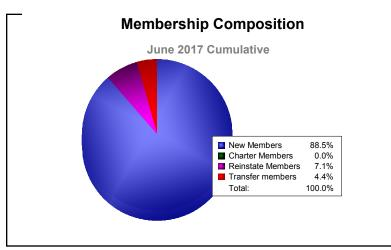
District 334 B

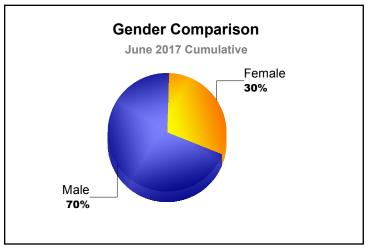
As of June 2017 Cumulative

Year	New Clubs	Dropped Clubs	Gain/ Loss Clubs	New Members	Charter Members	Reinstate Members	Transfer Members	Total Member Added	Total Members Dropped	Gain/ Loss Members
2012-2013	0	0	0	1187	0	7	8	1202	-427	775
2013-2014	0	-1	-1	1435	0	32	7	1474	-471	1003
2014-2015	0	0	0	600	0	12	9	621	-478	143
2015-2016	0	-3	-3	367	1	5	5	378	-997	-619
2016-2017	0	-1	-1	261	0	21	13	295	-536	-241
Average	0	-1	-1	770	0	15	8	794	-582	212









MBR0065 Page 1 of 1 7/21/2017 12:50:34PM